MFT6024-2PSTD Order Form




Date	Quote No
AVFI Sales REP	Customer No
Customer Signature	AVFI No

To generate your order form, please refer to the information provided below to insert the alphabetic and/or numeric code in the respective category boxes. Please note that without this filled out Order Form, your purchase cannot be processed.


1 Product Model	2 Finish	3	Char	geable Ad	ccessories	s (One Co	de Per B	ох)		4 Custom Cutouts
MFT6024-2PSTD										



		(_	.()	C	ľ	(9		١	V	1	Į		I		t)	J	2	4	4			2	_)			L))	4	2	-	-	F)	(E	,	r	3	5	()	ľ	١	٩	5	t		2	l	r	1	C	l	2	I	^	C	l	ŀ	-	C)	l	C	l	I	1	٤	3	I	í	a	ا	0	١	(9	
٠.	•	•	•	•			•	•	•	•	•		•				•	•	•			•	•	•				•	•			•	•		•	•	•	•		•			•	•			•	•	•		•		•	•	•	•					•	•	•	•	•	•	•	•											•	•	•	•	•	•	•	•	



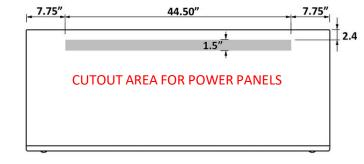
^{*} Cutout Required (Extra Charges will apply)



2 Choo	se Produ	ct Finish				
Standard	d Finishes	5				
AMT	AST	CLT	СРТ	CWT	EBT	FMT
HCT	SBT	SGT	SST			

Custom Cutout Option (Extra charges will apply)

Please indicate custom cutout location on the drawing below



Specify location of the CUBM3 and/or CUBM4 on the cut-out area

Cutout Area (44.5" W x 1.5" D)

Code CO No Custom Cutout

Code CC Custom Cutout (Specify on Cutout Area Above)

Notes

CAD Drawings/Symbols

CAD drawings are available by request at sales@avfi.com